PM Handwriting NSW Foundation Style





Contents

Are you ready to write? 2	Diagonal joins from 'z'
Revising Foundation printing 3	Self-assessment: Diagonal joins
Self-assessment: Foundation printing 11	Drop-in joins 43
Exits and entries12	Drop-in joins to 'f'
Introducing exits12	Self-assessment: Drop-in joins
Exit letters14	Horizontal joins 50
Self-assessment: Exits21	Horizontal joins to
Introducing entries22	anti-clockwise letters
Entry letters	Horizontal joins to head and body letters
Self-assessment: Entries29	Horizontal joins from 'f' 56
Letters with exits and entries 30	Self-assessment: Horizontal joins 57
Self-assessment: Letters with exits and entries31	Letters that do not join
Introducing joins32	Self-assessment: Letters that do not join
Diagonal joins	
Diagonal joins to head and	Numerals
body letters	Final self-assessment
Diagonal joins from 'q'	Teacher observation guide 64

PM Handwriting 3 learning features

Sequenced activity pages of increasingly complexity, gradually introducing the skills to write in cursive script with success




Revision of NSW Foundation printing and introduction to exits and entries, leading up to joined writing

Regular self-assessments to reinforce skills

Regular student tips and reminders, encouraging self-correction where required

Large letter models to introduce or reinforce the skill or join

Trace and copy the join within letter pairs or words




Practising the join within a passage of text

QR code linked to online extension activities on selected pages Come on a wild journey as you learn your NSW Foundation style cursive handwriting.



My name is

My school is

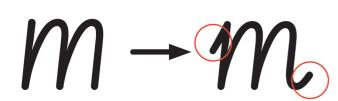


Learning goal: To improve knowledge of the alphabet in NSW Foundation style handwriting

Success criteria:

- I can trace and write all lower—case letters of the alphabet in NSW Foundation style using both printing and cursive.
- I can trace and write all capital letters of the alphabet in NSW Foundation style.

Letters with exits and entries




Some letters have both an entry and an exit.



Circle the exits and entries.

Complete the line, then trace and copy.



How many exits in this word?



camouflage





Rewrite these sentences, adding entries and exits to the letters that need them.

ona




Self-assessment

Rate your entries and exits.



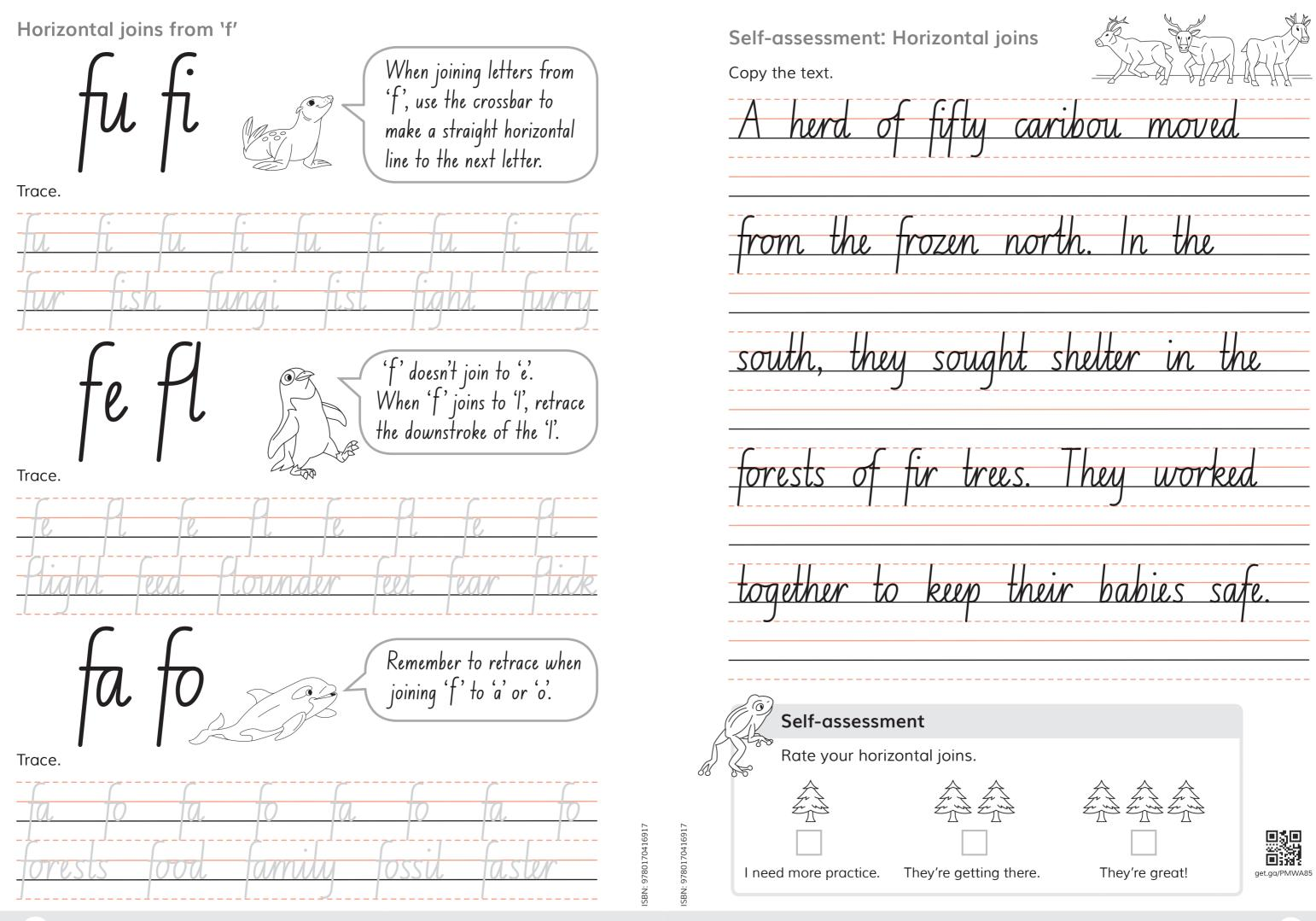




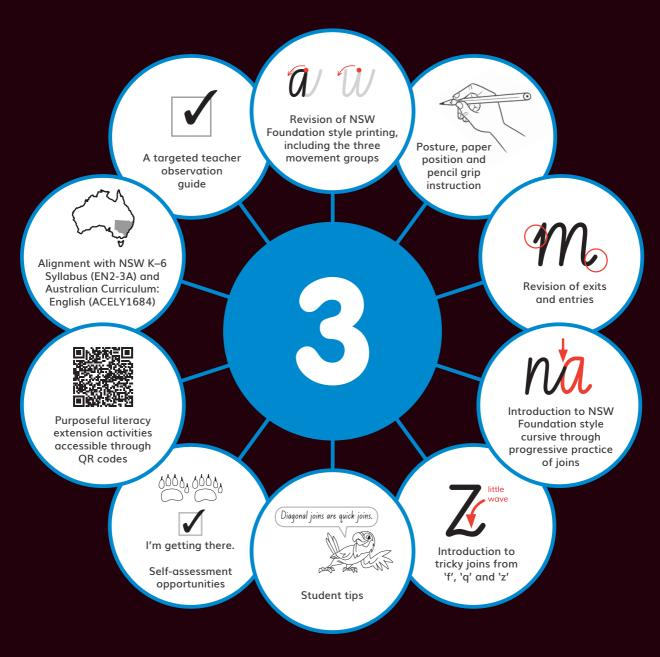
I need to keep practising.

They've improved.

They look good!



Handwriting is a carefully sequenced program of handwriting instruction for Kindergarten to Year 6. It is designed to support students in developing a fluent, legible and automatic handwriting style.



A comprehensive handwriting program for New South Wales:



PM Handwriting NSW Foundation Style Kindergarten 9780170416887



NSW Foundation Style Year 1 9780170416894



PM Handwriting NSW Foundation Style Year 2 9780170416900



PM Handwriting NSW Foundation Style Year 3 9780170416917



PM Handwriting NSW Foundation Style Year 4 9780170416924



PM Handwriting NSW Foundation Style Year 5 9780170416931



PM Handwriting NSW Foundation Style Year 6 9780170416948



